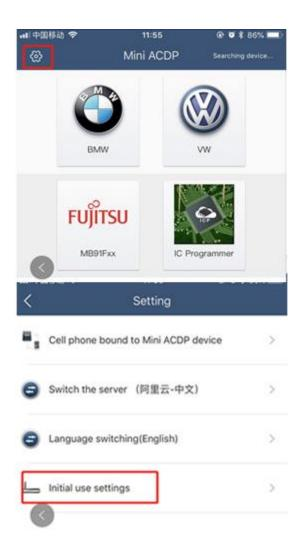
ACDP Connecting Device Steps

www.chinacardiags.com

1. Open the Bluetooth and connect the WiFi;



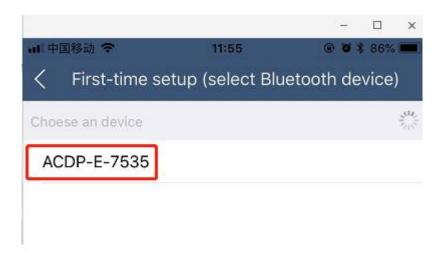
2. Open the ACDP on your phone and click setting as the following icon; Click "Initial use settings"



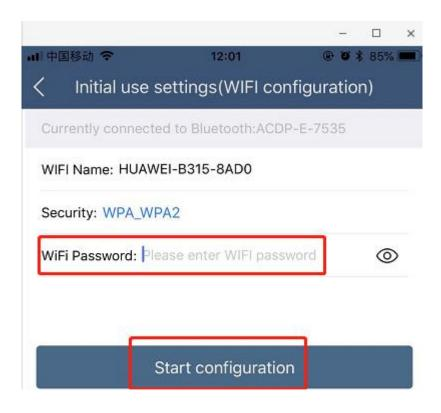
3. Following the directions: press and hold the "SET" button on the ACDP device for about 7s till the device' s buzzer sounds, then release the "SET" button. Then click "Next";



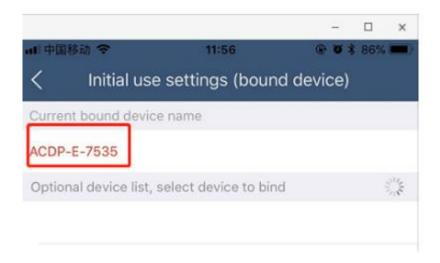
4. Choose the device;



5. Enter the password of WiFi, then click "Start configuration";



6. Bond the device;



7. Bonded successful as the following.

